

## INSTRUCTION MANUAL



# Nano Tweezers Ref. NP115-A


## **Packing List**

The following items are included:


Ref. NP115-A	
	Sleeves Ref. N1738

Nano Tweezers ..... 1 unit

Manual ...... 1 unit Ref. 0020839



#### Features






## Changing cartridges


Save time and change cartridges safely without switching the station off.

#### 1. Removing




Place the tool in the slot and pull to remove the cartridge.

2. Inserting



Push the cartridge into the tool to the mark\*.

\* Important



For a proper connection insert the cartridges as far as the mark.

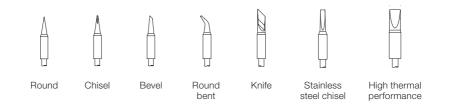
### **Tip Alignment**



Fit the tip into the aligner and turn to the desired position.

### Compatible cartridges

The NP115-A works with C115 cartridges. Find the model that suits your needs in www.jbctools.com



#### Specifications

- Weight:

- Cable length:

50 gr (0.1 lb) 120 cm (47.2 in)

Complies with CE standards. ESD protected.



#### Warranty

JBC's 2 year warranty covers this equipment against all manufacturing defects, including the replacement of defective parts and labour.

Warranty does not cover product wear or misuse. In order for the warranty to be valid, equipment must be returned, postage paid, to the dealer where it was purchased.

Get 1 extra year JBC warranty by registering here: https://www.jbctools.com/productregistration/ within 30 days of purchase.



This product should not be thrown in the garbage. In accordance with the European directive 2012/19/EU, electronic equipment at the end of its life must be collected and returned to an authorized recycling facility.



#### www.jbctools.com

0020839-0419